




# Decorate An Easter Egg


Create a unique egg by decorating and coloring the egg below!





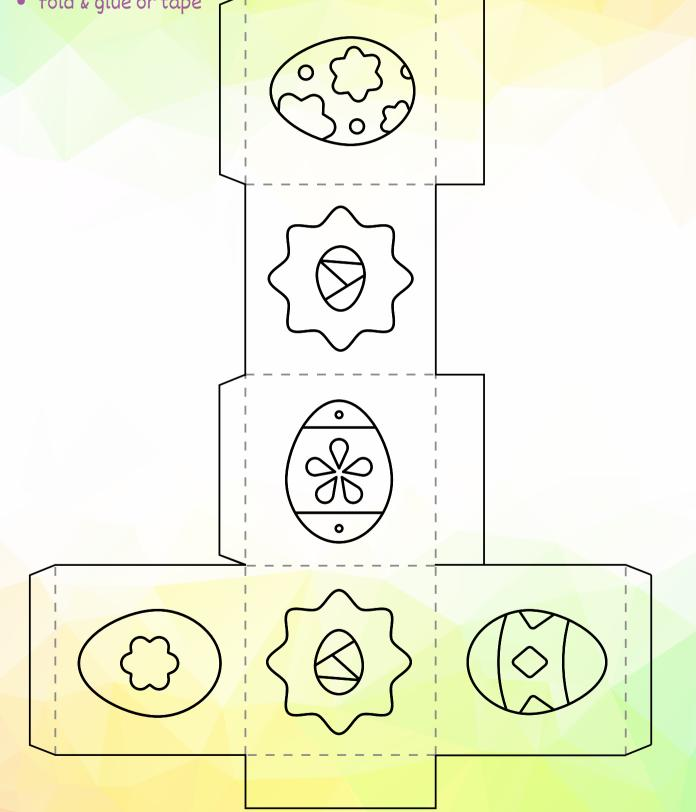
	S	E	Α	S	т	E	R	R	С	Н	I	С	
	С	E	Е	Ε	Α	G	0	Α	Α	Ν	Т	Α	
	S	Η	н	С	Μ	G	Α	Α	R	С	R	G	
	F	Ρ	0	С	0	S	Ο	С	R	L	Α	R	
	В	Т	Ρ	С	F	I	R	т	0	Е	В	Α	
	U	Η	S	Н	Ο	I	S	т	т	R	В	Ν	
	Ν	Ε	Е	Ε	Е	L	V	Α	Ρ	R	I	L	
	Ν	R	Ν	т	V	Ν	Α	Χ	Ν	т	Т	Μ	
	Υ	V	В	Α	S	Κ	Ε	т	С	н	R	Α	
	Ρ	Ρ	I	Ε	Ο	S	Ν	S	Е	Е	R	н	
	Α	Н	0	L	I	D	Α	Y	G	R	R	Е	
	S	Η	U	S	Т	Η	т	Ε	Η	U	Ν	т	
ŀ	HOP		CHIC				EASTER			CHOCOLATE			
ŀ	IUNT		RABBIT				BASKET			HOLIDAY			
E	GGS	5	APRIL				BUNNY			CARROT			

# Dear Easter Bunny, Love, T E





- color the cube and the Easter eggs
- cut out the cube
- fold & glue or tape




# **Find the Shadow**

Draw a line to help each bunny find its shadow.

# EASTER SYMMETRY DRAWING

Use the grid to draw the other side of each image:



### Name:



### EASTER WORD SCRAMBLE

Unscramble these Easter words.

### KTABSE

### ETAESR GGE

YBNUN

SRINGP

LBAM

### LCOEHACT

JLYLE NABE

PITUL

## 

